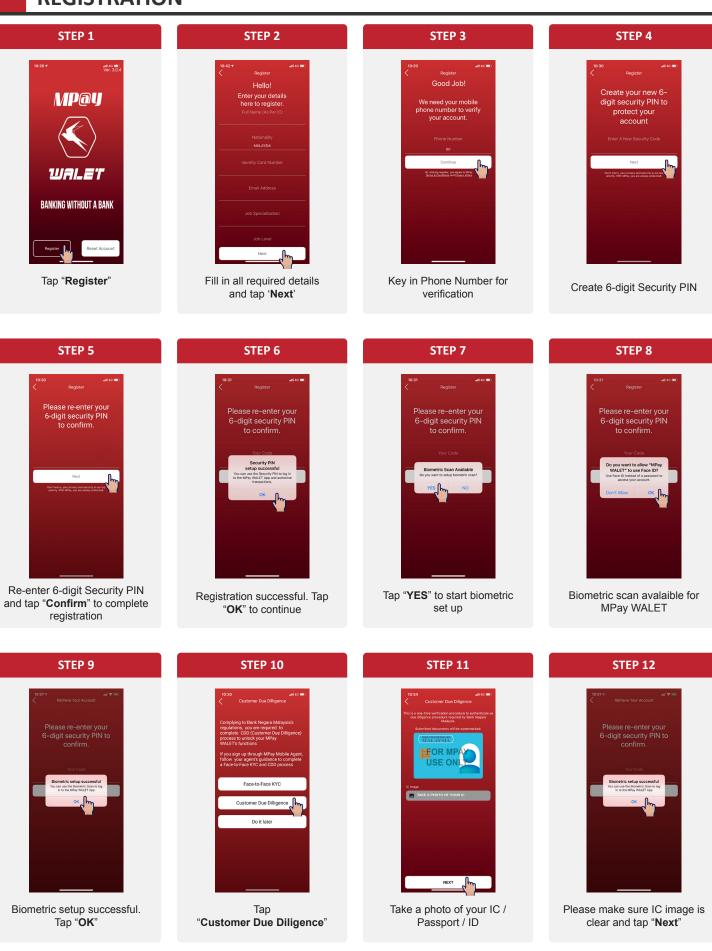




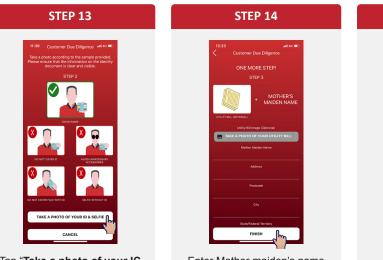


#### REGISTRATION





#### REGISTRATION



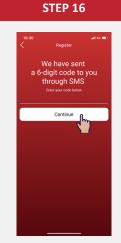
Tap "Take a photo of your IC & Selfie"



and tap "Finish"




Alert: Upload successful



Key in 6-digit OTP code received via SMS and registration is complete

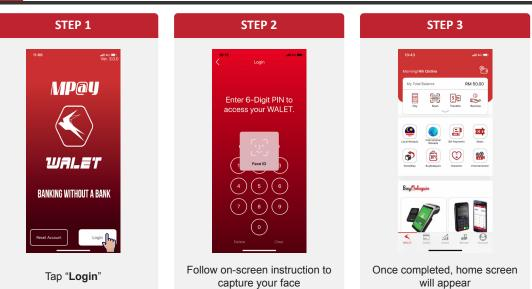
## **REGISTRATION – MINOR (AGED 12-18 YEARS OLD)**



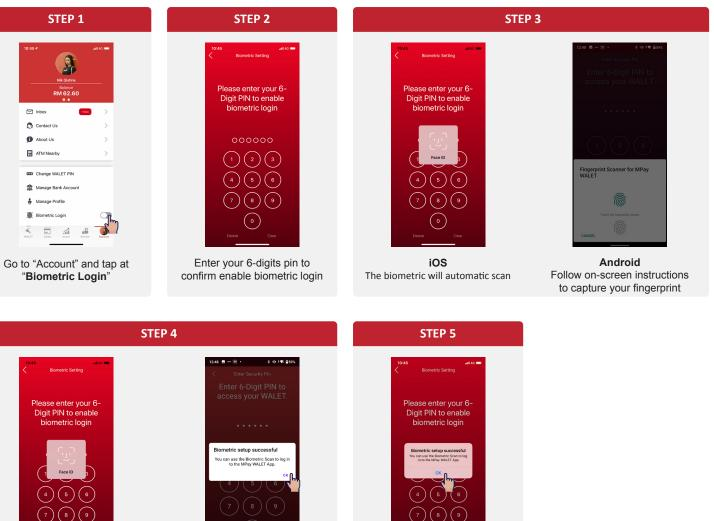




## FACE ID RECOGNITION - iPhone X & Above Login



#### **BIOMETRIC LOGIN** – Enable



iOS The status screen will be displayed.

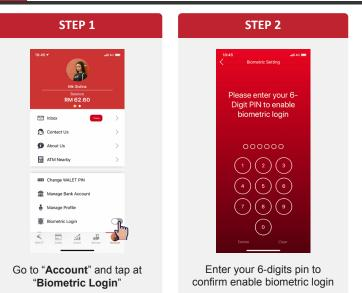
 $(\circ)$ 



The status screen will be displayed. Tap "OK"

Enable successful. Тар "**ОК**"

#### **BIOMETRIC LOGIN** – Disable



**STEP 4** 

**STEP 3** 8 🖬 -- 🖼 • X -0 + 1 959 Please enter your 6-Digit PIN to enable biometric login /ou have disabled your Biometric Login (5) (8) ( ) iOS Android

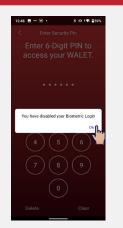
The status screen will be displayed



Follow on-screen instructions to capture your fingerprint



iOS Biometric login is disabled. Tap "**OK**"



Android The status screen will be displayed. Tap "OK"





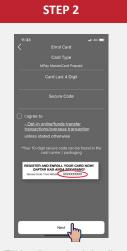
#### ENROLL MPAY MASTERCARD PREPAID CARD



Go to "Cards" and tap at "Add A New MPay Card"



Re-enter 6-digit MPay Mastercard PIN & tap "**Confirm**" to complete enrollment



Fill in all required details and tap '**Next**'



Key in Phone Number for verification

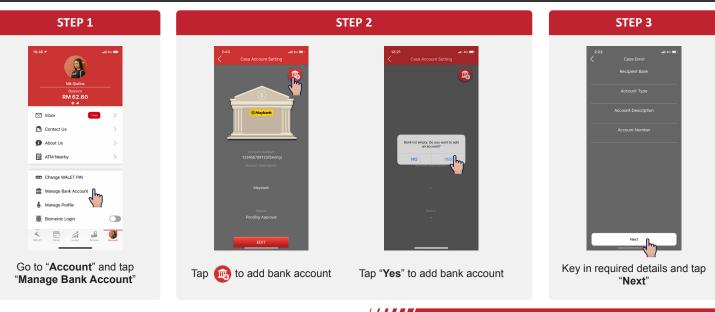


Create 6-digit MPay Mastercard PIN

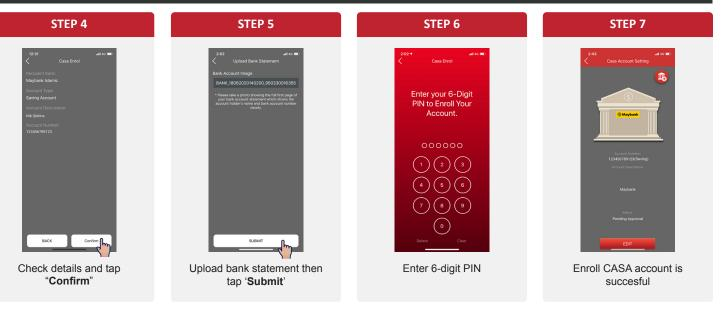


Card enrollment successful. Tap "**OK**"

## **ENROLL CASA ACCOUNT**



## **ENROLL CASA ACCOUNT**



#### **RELOAD MPAY BALANCE**

STEP 1	STEP 2	STEP 3	STEP 4
10:4.2     end 6       Morring: Mak Qualta     FM 50.0       Wy Trait Balance     FM 50.0       With Trait Balance     FM 50.0       Wy Trait Balance     FM 50.0       With Trait Balance	Elear       Relation         Bigging       Object       Object  <	Unitary and any and any	Image: Notest and the second large secon
Tap 😢 to reload MPay Balance	Select reload to: Balance	Cancel Done 03684/080000017234 MPay Balance RM 62.80	1     2:     3:       4     5:     6:       7:     8:     9:       0     3:   Enter your preferred amount
STEP 5	STEP 6	STEP 7	
Image: Section of the sec	956       at 6 •         A       impayiny         Difference       0         Personal Banking Account       0	1932 et al e e A e program e Terrar a secondar a seco	
Tap " <b>FPX</b> " to continue	You will be redirected to IPG. Complete the details and proceed to pay	< → @ m @ Reload succesful	



#### **RELOAD MPAY MASTERCARD**



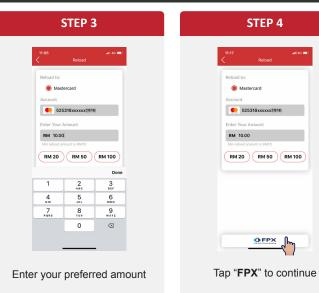
Go to **Cards** and a list of cards will appear



You will be redirected to IPG. Complete the details and proceed to pay

	STE	P 2		
11:0	5		ətl 46 🔳	
			÷	
MPay	Mastercards	Bank	Cards	
	MP240 525318000009 02/25 CV RM 0.00	72915 /V: 310		
	<u>60</u>	\$ <u>-</u> 2	©₽	
Pay	Scan	Transfer	Receive	
-	Change Pin			
Ę	Reload Card	<b>n</b>		
€	Transaction Hist.	,1		
	ATM Nearby			

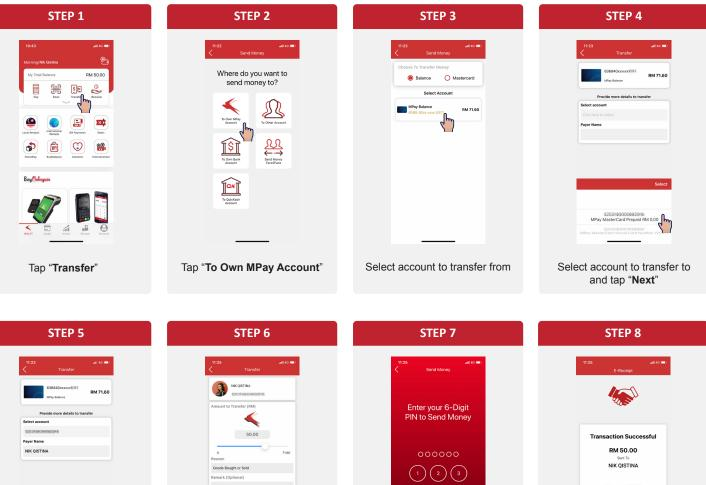
Choose card then tap Reload Card



AA	npay.my	Ċ
Transaction Details	(.5)	)
	Runa Hoden"	
Reload Sta	tue Peload Succeeded	
Bayer Ba	erik MAYBANK2U	
FPX Transact	ion 2006221011490122	
Seller Order I		
Transaction D	ate 2020-06-22 10:11:13.197	
Account	No. 636840xxxxx1234	
Reload Arno		
Service Cha		
Service *		
Account Bala	sce RM 71.60	

Reload succesful

#### FUND TRANSFER - OWN ACCOUNT



Enter amount and required details. Tap "Next"

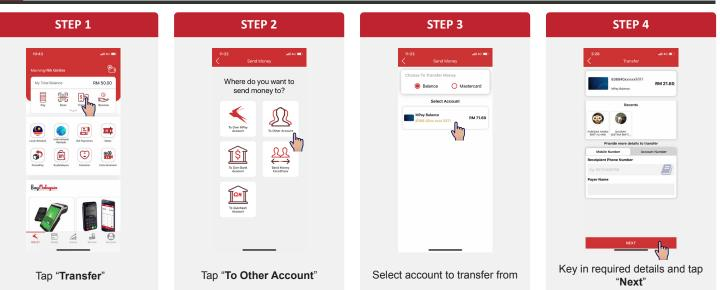


"Confirm"



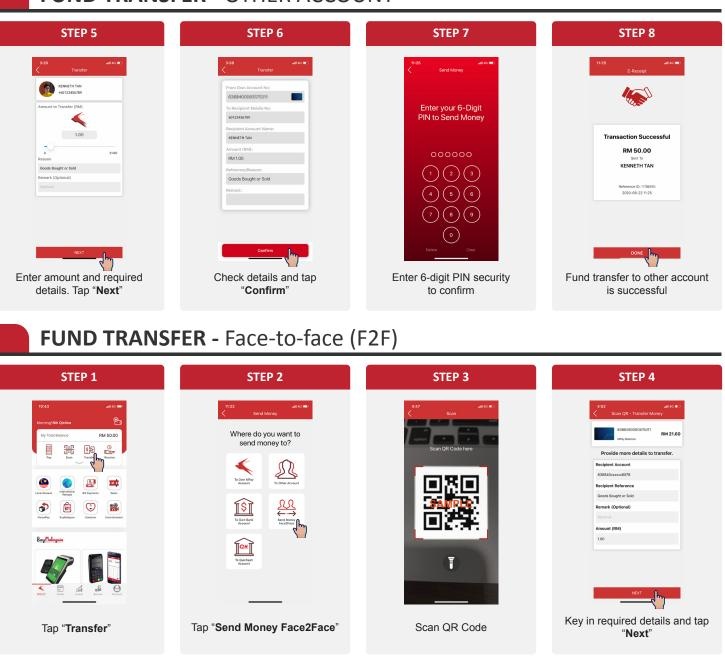


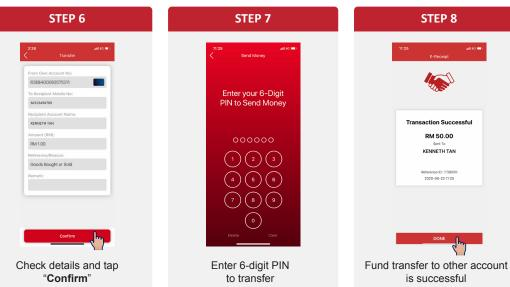
## FUND TRANSFER - OTHER ACCOUNT





### FUND TRANSFER - OTHER ACCOUNT

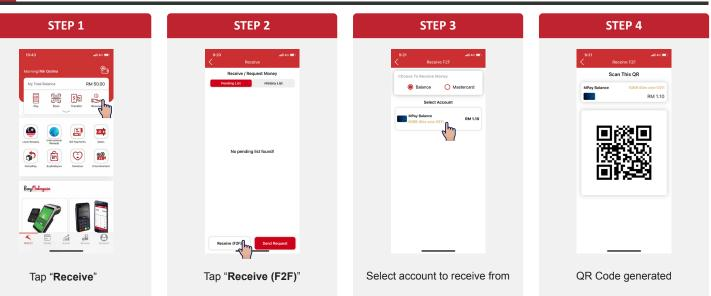




## FUND TRANSFER - CASA Account

STEP 1	STEP 2	STEP 3	STEP 4
<complex-block></complex-block>	<image/> <complex-block></complex-block>	Image: State of the state	Image: Sector of the sector
STEP 5	STEP 6	STEP 7	STEP 8
<page-header><text><section-header></section-header></text></page-header>	<image/> <complex-block><section-header><section-header><section-header><section-header><section-header><section-header><section-header><section-header><section-header></section-header></section-header></section-header></section-header></section-header></section-header></section-header></section-header></section-header></complex-block>	Item     Stand Money   Enter your 6-Digit PIN to Send Money       000000       1     2       3       4     5       6       7     8       0	State Transmer         Transmer <tr< td=""></tr<>
Enter required details and tap "Next"	Check details and tap "Confirm"	Enter 6-digit PIN to transfer	Fund Transfer successful

## **RECEIVE FUND -** Face-to-face (F2F)



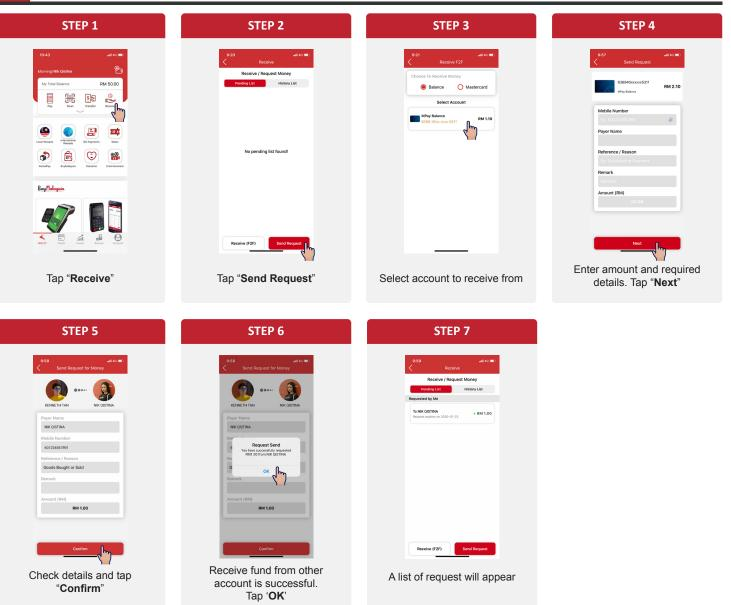


#### **RECEIVE FUND -** F2F

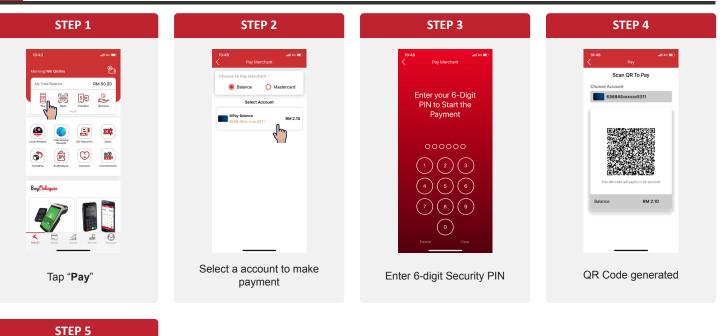


Refer transaction history for status

#### **RECEIVE FUND - SEND REQUEST**



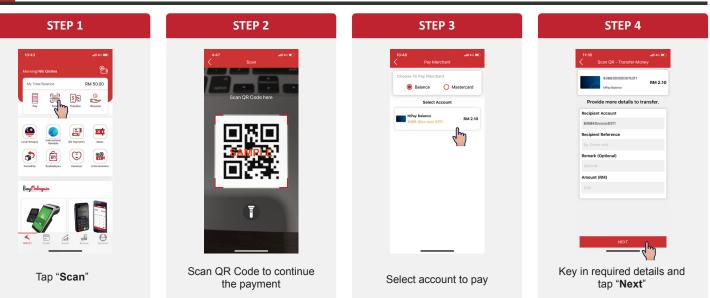
#### **PAYMENT - DISPLAY QR**





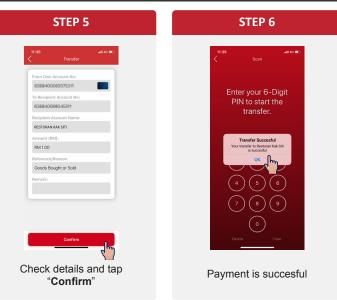
Merchant scan the QR Code

## **PAYMENT -** SCAN QR





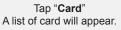
## PAYMENT - SCAN QR



#### CHANGE PIN FOR MPAY MASTERCARD PREPAID CARD

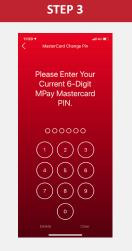


STEP 1





Choose card and tap "Change Pin"



Enter your current 6-digits PIN



Enter your new 6-digits PIN

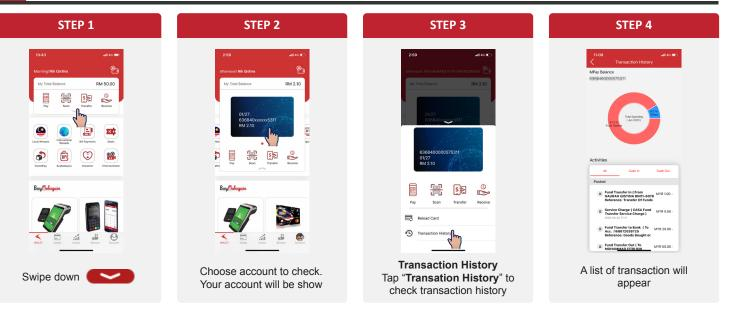


Re-enter new 6-digits PIN

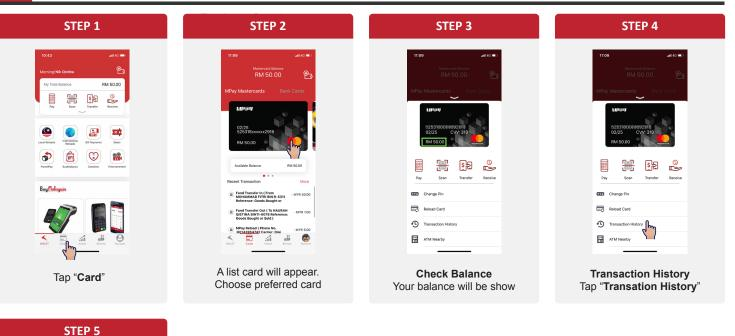


Change PIN is successful

#### **CHECK BALANCE & TRANSACTION HISTORY - MPay Balance**



#### CHECK BALANCE & TRANSACTION HISTORY - MPay Mastercard





Tap "**Transation History**" to check transaction history



#### **VIEW CARD NUMBER**



Go to "Card" and choose from your list of cards





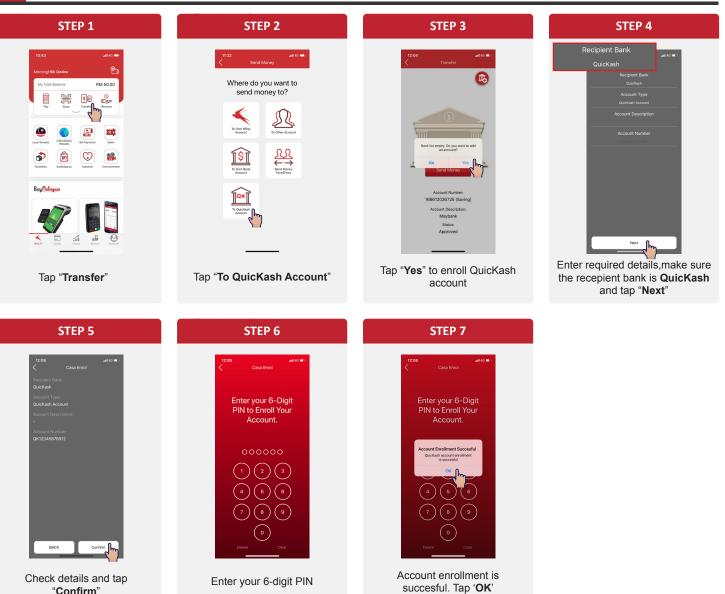
Your card details will appear

**STEP 3** 

<mark>\$</mark>2 

Transfer

#### **ENROLL QUICKASH ACCOUNT**



"Confirm"

## TRANFER FUND TO QUICKASH ACCOUNT


STEP 1	STEP 2	STEP 3	STEP 4
<complex-block></complex-block>	<image/> <image/> <section-header></section-header>		
lap transier		Tap Sent Money	transfer
STEP 5	STEP 6	STEP 7	STEP 8
<page-header><text><section-header></section-header></text></page-header>	<page-header><text><text><text><text><text><text><text><text><text></text></text></text></text></text></text></text></text></text></page-header>	1126     ut to m       Send Money   COCOCOC       1     2       3       4     5       6       7     8       0       0	<text><text><text><text><text><text><text><text><text><text><text><text><text></text></text></text></text></text></text></text></text></text></text></text></text></text>
Enter required details and tap " <b>Next</b> "	Check details and tap " <b>Confirm</b> "	Enter 6-digit Security PIN	Fund Transfer successful

## CASH WITHDRAWAL AT ATM

STEP 1	STEP 2	STEP 3	STEP 4
PLEASE SELECT ACCOUNT FROM SAVING CURRENT MASTER/VISA	PLEASE SELECT ACCOUNT FROM RM 100 RM 200 RM300	BANK SLIPREKOD URUSAN: PENGELUARANMY	Maybank AMBANK CIMB CITIBANK HSBC Al Rajhi Bank
		SILA SIMPAN PENYATA UNTUK REKOD ANDA TERIMA KASIH KEBANA URUSAM DENGAM KAMI RETAIN STATEMENT FOR YOUR RECORD THANK YOU FOR BANKING WITH US	
Enter MPay Mastercard Prepaid Card PIN number. Select Master/Visa or credit card	Enter withdrawal amount	Sample of successful ATM withdrawal slip	



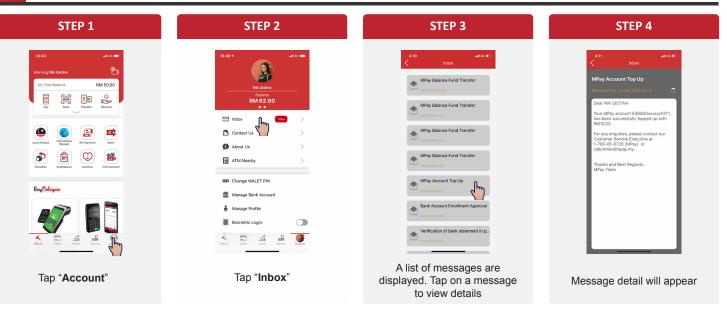
## **RESET ACCOUNT**





Biometric setup is succesful. Tap "**OK**"

#### **INBOX – VIEW NOTIFICATIONS**



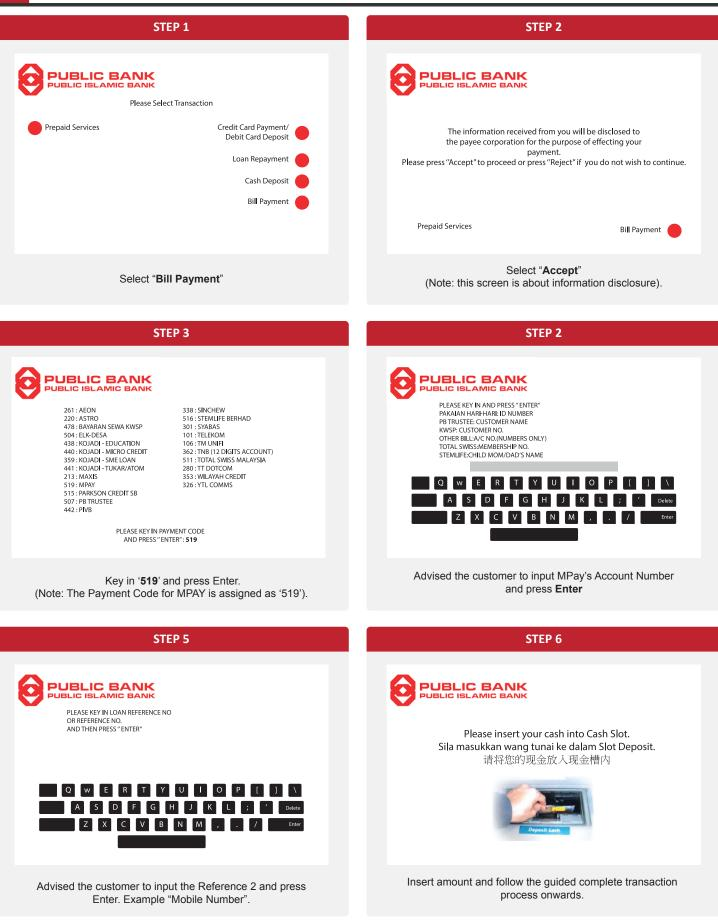
## **TERMINATE/BLOCK - MPAY MASTERCARD PREPAID CARD**

STEP 1	STEP 2	STEP 3
14.3 ut a Uncertain the function of the func	10:45:#	4.18
Tap "Account"	Biometric Login	Contact MPay Helpline at 1700-18-6729





#### TOP UP AT PUBLIC BANK CASH DEPOSIT MACHINE



### TOP UP AT PUBLIC BANK CASH DEPOSIT MACHINE

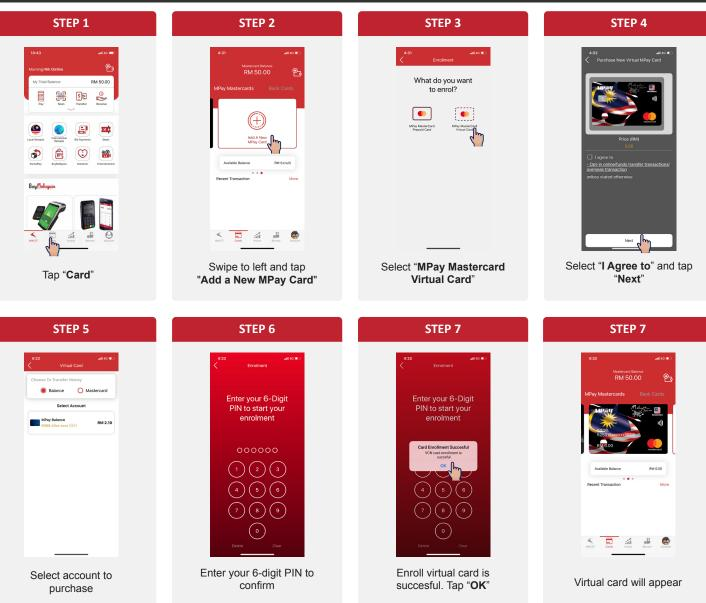
STEP 7	STEP 8
Descention       terms         10       x       0       =       0         10       x       1       =       50         100       x       0       =       0         100       x       0       =       0         100       x       0       =       0         Add More Cash	
Yes No	
	Advised the customer to input MPAY's Account No and press Enter.

STEP 9

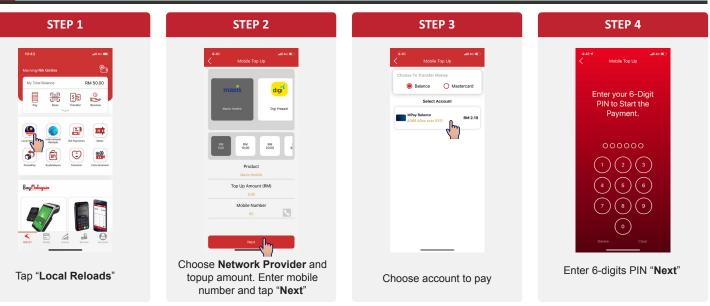




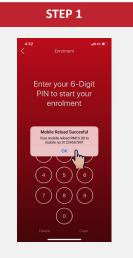
### PURCHASE VCN CARD



## MOBILE RELOAD - LOCAL

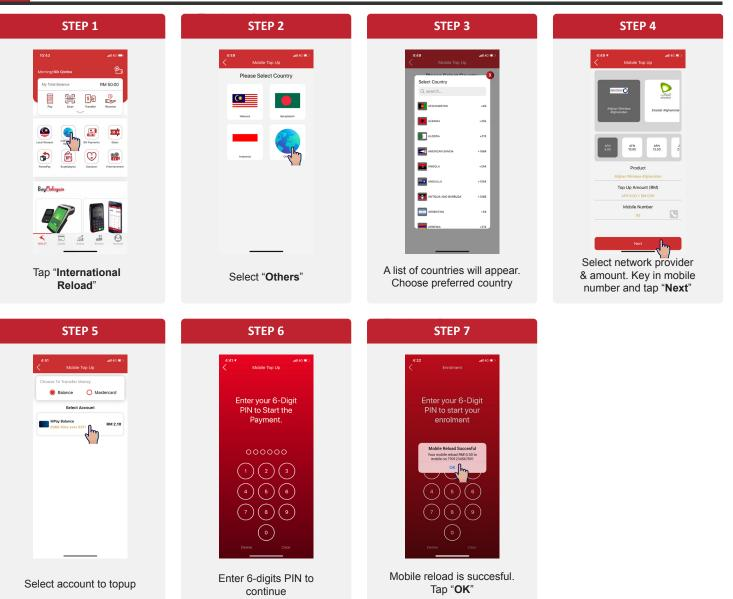


#### **MOBILE RELOAD -** LOCAL



Mobile reload is succesful

#### **MOBILE RELOAD - INTERNATIONAL**





#### **PARCELPAY EXPRESS**



Tap "ParcelPay"





# continue

**STEP 7** 

#### **STEP 4**



Tap "Pick Up From"

STEP 8



Key in required details and tap "Add"



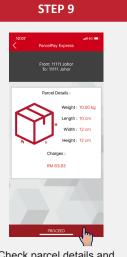
Tap "Deliver To"



Key in required details and tap "Add"



Key in Parcel Details and tap "Get Rate"



Check parcel details and tap "Proceed"



12:07		all 4G I
	Parcel Detail	
Reference :	MPAYA2OYM	IFRR1I
Pick Up Deta	ails	
Nam	e : MOHAMMAE	FITRI BIN RO
Mobile/Tel Ne	.: 6016697647	9
Addres		
	Q 11111, Johor	
Deliver To De	etails	
Nam	e:Q	
Mobile/Tel Ne	o. : 1111111111111	
Addres	Q Q 11111, Johor	
Size :	12 cm X 10 cm	n X 12 cm
Weight :	10.00	
Charges :		RM 63.83
PAY LAT		PAY NOW

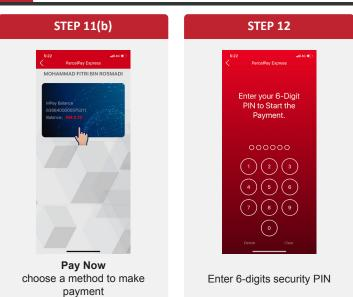
You can choose to "Pay Later" or "Pay Now"

STEP 11(a)

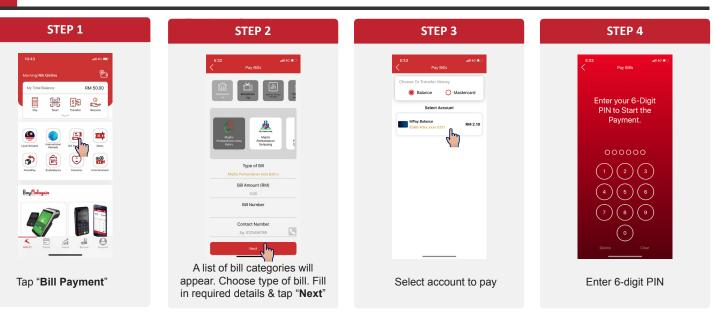


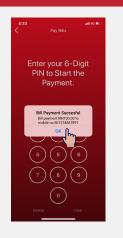
Pay Later your parcel will appear at Parcel List for payment later

#### **PARCELPAY EXPRESS**



#### **BILL PAYMENT**





**STEP 6** 

Bill payment is succesful



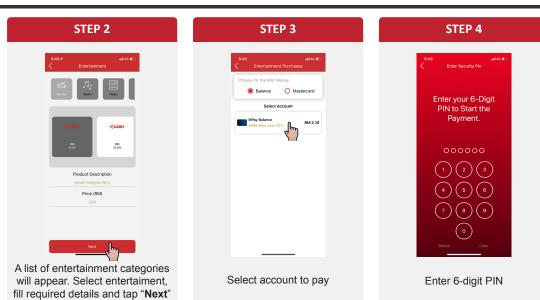
#### ENTERTAINMENT



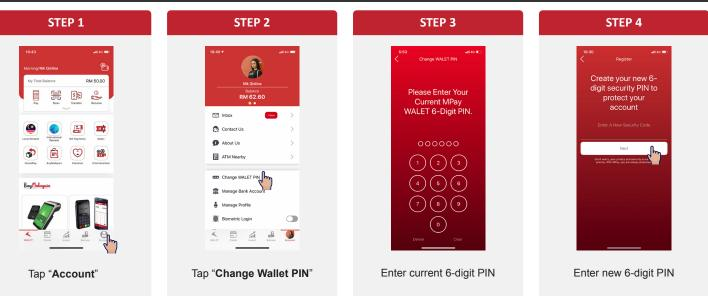
Tap "Entertainment"



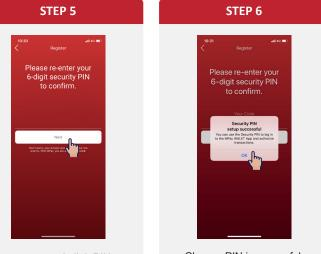
Purchase is succesful



## CHANGE MPAY WALET 6-DIGIT PIN



## **CHANGE MPAY WALET 6-DIGIT PIN**



Re-enter new 6-digit PIN to confirm

Change PIN is succesful. Tap "**OK**"